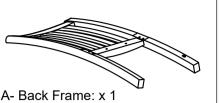
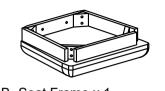
## ASSEMBLY INSTRUCTION G2159KD - DINING CHAIR WITH PU SEAT\_KD

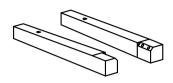
Page 1 of 2

No	Name of Hardware	Q.ty	
1	Bolts M6 x 70	8	_
2	Bolts M8 x 40	2	S
3	Spring Washers	10	
4	Flat Washers	10	
(5)	Allen key (K4)	1	
6	Round head Screws Ø4 x 50	4	





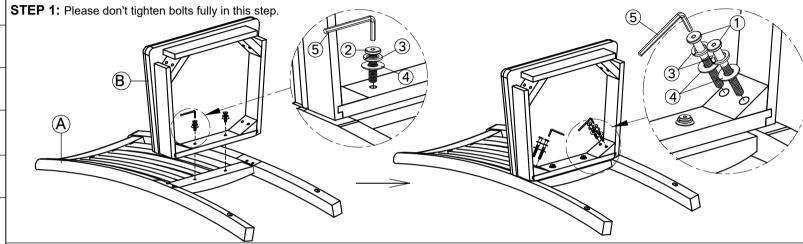


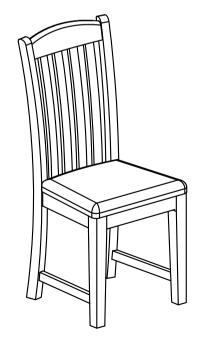


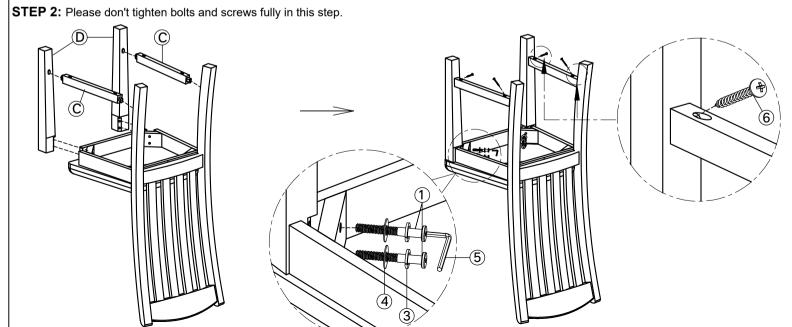
B- Seat Frame x 1

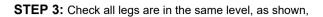
C- Stretcher x 2 (Left-right)

D- Front leg x 2 ( left -right)

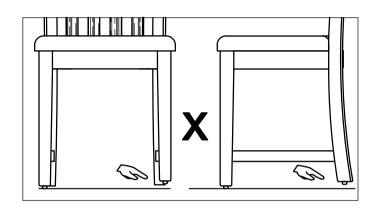


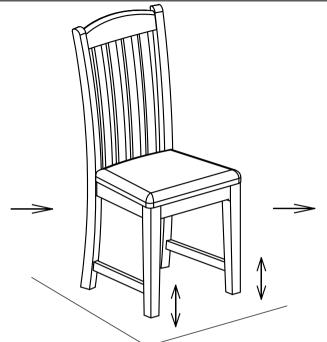


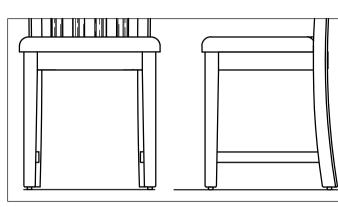




then tighten all bolts and screws fully.







## **FINAL**

